

www.ipfjapan.jp




IPF JAPAN 2017 Show Report Exhibitors

Scale of Exhibition: 2,438 Booths (Net 22,250m)

IPF Japan 2017	Japanese	Overseas	Total
Number of Exhibitors	481	297	778





Breakdown by Nation (30 Countries and Regions)

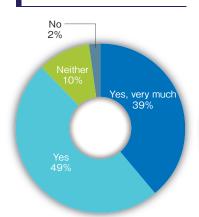
JAPAN	481	AUSTRIA	10	AUSTRALIA	2	MACEDONIA	1
TAIWAN	65	FRANCE	9	CANADA	2	MALAYSIA	1
GERMANY	44	THAILAND	7	CZECH	2	PORTUGAL	1
CHINA	43	NETHERLAND	S 4	SPAIN	2	SINGAPORE	1
ITALY	23	HONG KONG	4	SWEDEN	2	TURKEY	1
KOREA	23	FINLAND	3	INDONESIA	1	UAE	1
SWISS	20	INDIA	3	IRELAND	1		
USA	17	UK	3	ISRAEL	1		



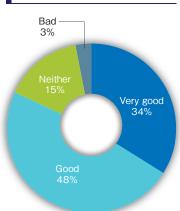




Was it profitable to participate in IPF JAPAN as an exhibitor?

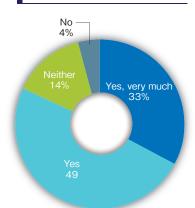


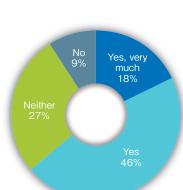
How was the result of sales promotion in IPF JAPAN?



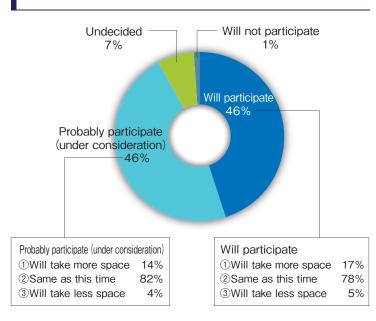
Were the visitors fit into your business?

Were you satisfied with the numbers of visitors to your booth?





Will you participate in the next IPF JAPAN 2020?





www.ipfjapan.jp




IPF JAPAN 2017 Show Report Visitors

Number of Visitors

Date	Japanese	Overseas	Total
Oct. 24 Tue.	5,495	1,256	6,751
Oct. 25 Wed.	7,507	961	8,468
Oct. 26 Thu.	9,209	714	9,923
Oct. 27 Fri.	11,243	502	11,745
Oct. 28 Sat.	6,656	133	6,789
Total	40,110	3,566	43,676







Japanese Vistors by Region Hokuriku/Ko-Shin-Etsu 8.2% Chugoku/Shikoku 2.6% North Kanto 10.4% North Kanto 10.4% Region 1.5%

Overseas Vistors by Region

Kinki 10.1% Tokai 15.0%

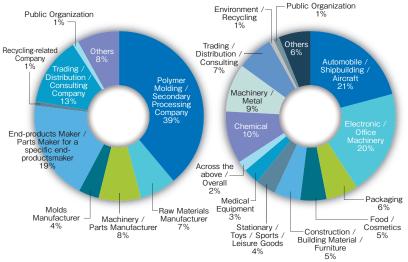
(3,566 People from 54 Countries and Regions)

		A Comment of the Comm		1
		* ***		The second second
KOREA	815	MYANMAR 30	UAE 6	IRAN 2
TAIWAN	734	GERMANY 28	NETHERLANDS 4	IRELAND 2
CHINA	682	BRAZIL 22	UK 4	LEBANON 2
THAILAND	171	ITALY 21	AUSTRIA 3	SLOVAKIA 2
INDONESIA	145	PORTUGAL 19	BULGARIA 3	UKRAINE 2
USA	128	TURKEY 19	CANADA 3	AFGHANISTAN 1
HONG KONG	115	FRANCE 15	LITHUANIA 3	ALGENTINA 1
VIETNAM	109	SPAIN 14	LUXEMBOURG 3	KENYA 1
INDIA	97	CZECH 12	SWITERLAND 3	NEW ZEALAND 1
PHILIPPINES	97	PAKISTAN 12	ALGERIA 2	PUERTO RICO 1
MALAYSIA	9 4	POLAND 9	CAMBODIA 2	ROMANIA 1
SINGAPORE	37	AUSTRALIA 6	CHILE 2	SOUTH AFRICA 1
MEXICO	32	HUNGARY 76	COLOMBIA 2	
RUSSIA	32	ISRAEL 6	EGYPT 2	1 🗗 ,



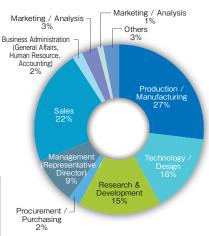
Business Category

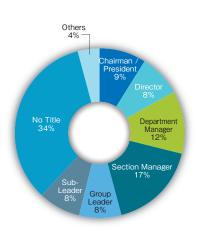
Industry Segment



Job Category

Position





Role of Purchasing Decision

Company Size (Number of Employees)

